



V3. 11/10/22

1

N T R O

Launched in 2012, torq surfboards created a new standard in the epoxy surfboard market, offering an unmatched combination of strength and performance. This year sees the innovation step up a gear, with new shapes, new graphics, X-Lite collaborations with Channel Islands surfboards and the world's first EPS/ Epoxy Pre-Preg surfboard. The torq range now offers 7 types of surfboard technology for all levels of surfer.

All photos: @ricarbravo or @jtap

FOLLOW US





@torqsurfboards






















FULL RANGE

Always Next Level




A C 7



Torq ACT surfboards are the world's first EPS/Epoxy Pre-Preg surfboards. The technological advantages of Pre-Preg are immense, but the most significant advantage is 100% controlled process with ZERO surplus resin.

On any surfboard the resin's function is to hold the fiber in place. It offers little structural integrity of its own, little flex and little impact strength. As a material without the fiber it is heavy and brittle. Any surplus resin is dead weight - resisting flex, adding weight.

With Pre-Preg process the perfect amount of resin is added to the cloth by machine before the shaped blank is laid up - zero surplus, zero dead weight.





COMP2

The Comp is the go to shortboard for advanced surfers looking to take their surfing to the next level, fine tuned to support even those surfing at the highest levels.

5'10 x 18 5/8" x 2 3/8" - 27.2ltr 6'0 x 19 1/8" x 2 1/2" - 29.9ltr 6'2 x 19 1/2" x 2 5/8" - 32.4ltr 6'4 x 19 7/8" x 2 3/4" - 35.3ltr



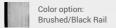
@edouarddelpero ACT Go-Kart



GO-KART

This board does everything and more. If you're looking for a board that surfs like a shortboard but without the limitations of a normal shortboard, this is for you.

5'10 x 20" x 2 1/2" - 31.9ltr 6'2 x 20 1/2" x 2 3/4" - 37.3ltr 6'6 x 21 1/2" x 2 7/8" - 43.9ltr







MULTIPLIER

The Multiplier is a performance board designed to multiply your wave count. Comfortable in waves from 2-6ft this is an all round shredder that will maximise your surf time.

5'8 x 19 7/8" x 2 1/4"	- 28.8ltr
6'0 x 20 3/8" x 2 1/2"	- 33.6ltr
6'4 x 20 7/8" x 2 3/4"	- 38.8ltr
6'8 x 20 3/4" x 2 11/16	- 39.6ltr
7'0 x 21 1/4" x 2 13/16"	- 44.7ltr
7'4 x 21 3/4 x 2 7/8"	- 49.4ltr



Color option: Brushed/Black Rail




PG-R

The PG-R the most important board in your quiver. It's the board you'll surf 80% of the time in less than stellar waves a board that turns average into excellent.

5'6 x 20 1/2" x 2 3/8" - 30.6ltr 5'10 x 21" x 21/2" - 35.3ltr 6'0 x 21 1/2" x 2 5/8" - 38.7ltr 6'2 x 21 3/4" x 2 3/4" -41.3ltr



Color option: Brushed/Black Rail





BIGBOY 23


This is a wolf in sheep's clothing. For any big guy rippers out there, longboarders wanting a shorter board or intermediates, look no further.

6'6 x 21 3/4" x 2 3/4"	- 43.5ltr
6'10 x 22 1/2" x 2 7/8"	- 49.1ltr
7'2 x 22 3/4" x 3"	- 53.7ltr
7'6 x 23" x 3"	- 57.5ltr



Color option: Bamboo Deck








CHOPPER

We've updated the Chopper with more forward volume for a more flowy style of surfing but with slightly more tail rocker for tighter turns and aggressive surfing. This is a very user friendly board for small wave days and pumping

6'10 x 20 3/4" x 2 5/8" - 47.5ltr 7'2 x 21 1/4" x 2 3/4" 7'6 x 21 3/4" x 2 7/8" - 52.5ltr

Color option: Bamboo Deck



M2.0

M2.0

Performance minimal's are one of the most versatile boards you can own. Perfect for gliding small clean waves and with the paddle power for larger or junkier surf.

Our upgraded M2.0 maximises each of the features that make these boards so popular.

7'2 x 21 1/2" x 2 7/8" 7'6 x 22" x 21 5/16" - 55.2ltr 7'10 x 22 1/2" x 3"

Color option: Bamboo Deck






The Volume Plus takes the trend for high volume wide boards into the midlength model, creating a board with the stability and paddle ability of a much longer board, but in a compact, easier to turn package.

7'4 x 22" x 3" - 55.9ltr 7'8 x 22 1/2" x 3 3/16" - 63.9ltr 8'0 x 22 7/8" x 3 1/4"

Color option: Bamboo Deck





24/7

The 24/7 is the go to, all round longboard design for every day of the week. It's is a board you can put in the van without checking the surfcam; from kneehigh to overhead, for noseriding, cruising or turns, it works.

9'0 x 23" x 3 1/8"

Color option: Bamboo Deck







THE DON HP

The Don HP model is a fine tuned race car, designed for tight in the pocket surfing but still capable on the nose.

9'1 x 21 7/8" x 2 13/16" - 62.9ltr

Color option: Bamboo Deck





THE DON NR

The Don Nose Rider is a mix of our all round performance Don model with a more traditional nose rider. This combination blends the best of a traditional noserider.

- 77 ltr

9'1 x 23" x 3 1/8"

Color option: Brushed/Blue Rail





Top: @remiarauzo ACT Chopper / Bottom: @remiarauzo ACT Don NR





TORQ X MINVIELLE with EDOUARD DELPERO

Announcing our latest Team Rider, and shaper co-lab:

2019 Surf Relik World Longboard champion, Edouard Delpero has been riding Torq shortboards for a while. Now with the addition of our collaboration with his long time shaper, Alain Minvielle, we can announce Edouard as full torq team rider. Edouard will be riding our shortboard and midlengths in ACT and TEC, with a couple of signature longboard models to be released as a Torq x Minvielle collaboration.


For over thirty years, Alain Minvielle has created unique surfboards combining performance and elegance. With a team of professional surfers including 2 world longboard champions, Minvielle Surfboards has a rare pedigree and proven track record.

The collaboration with Torq surfboards will see 2 longboard shapes that Alain and Edouard have refined over years of working together produced in Torq ACT next level pre-preg technology and TEC epoxy composite options.













EDOUARD DELPERO PRO

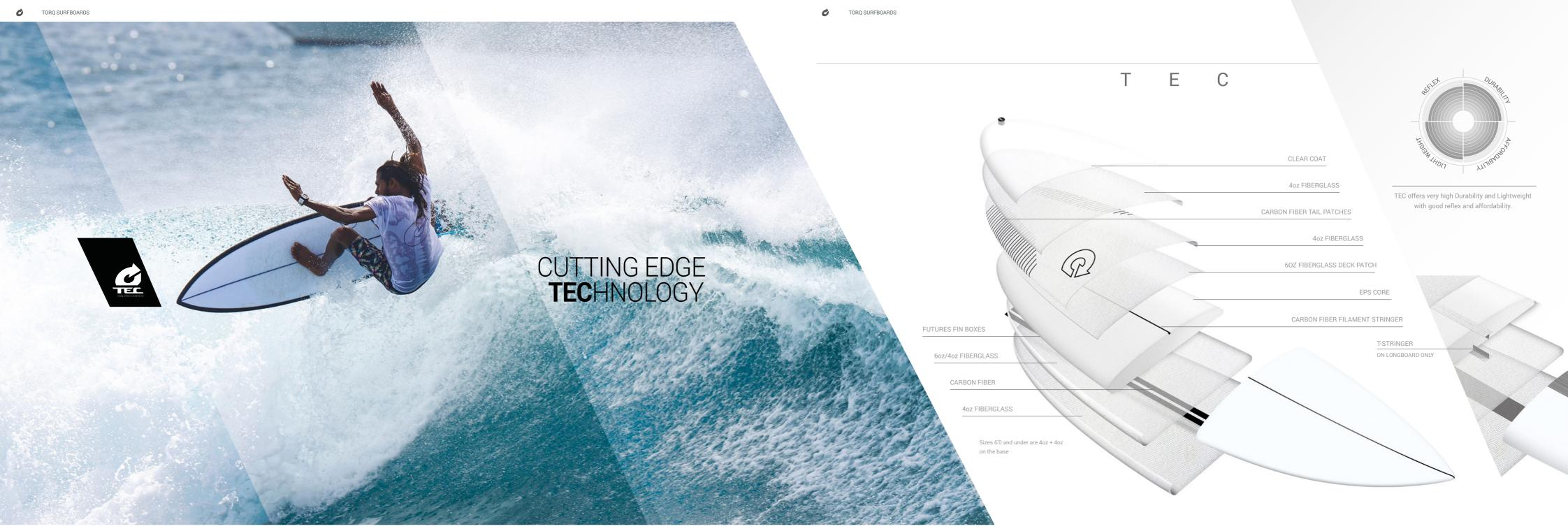
This is the model Edouard won his 2019 Surf Relik World longboard title on.

Edouard and Alain worked on that shape to find the perfect balance of modern and classic surfing on a Longboard.

The aggressive outline and rocker will allow you to manœuvre the board at your highest potential while the lift will allow you to hold noserides in critical sections of the waves.

This model took Edouard on top of the 2019 Relik World Longboard Tour, 4 WSL European titles and at the first step of the WSL Cuervo surf Ranch Classic in 2021 with smooth progressive lines and critical noserides.

9'1x 22 1/4" x 2 3/4" - TBC







COMP2

The Comp is the go to shortboard for advanced surfers looking to take their surfing to the next level, fine tuned to support even those surfing at the highest levels.

5'2 x 17" x 2"	- 18.5ltr
5'4 x 17 1/2" x 2 1/16"	- 20.1ltr
5'6 x 18 1/4" x 2 1/16"	- 22.3ltr
5'8 x 18 1/4" x 2 1/4"	- 22.6ltr
5'10 x 18 5/8" x 2 3/8"	- 27.2ltr
6'0 x 19 1/8" x 2 1/2"	- 29.9ltr
6'2 x 19 1/2" x 2 5/8"	- 32.4ltr
6'4 x 19 7/8" x 2 3/4"	- 35.3ltr





GO-KART

This board does everything and more. If you're looking for a board that surfs like a shortboard but without the limitations of a normal shortboard, this is for you.

Ę	5'8 x 19 1/2" x 2 3/8"	- 29.3ltr
Ę	5'10 x 20" x 2 1/2"	- 31.9ltr
6	6'0 x 20 1/4" x 2 5/8"	- 34.9ltr
6	6'2 x 20 1/2" x 2 3/4"	- 37.3ltr
6	6'4 x 21" x 27/8"	- 41.8ltr
6	6'6 x 21 1/2" x 2 7/8"	- 43.9ltr
6	6'8 x 21 3/4" x 3"	- 47.5ltr





MULTIPLIER

The Multiplier is a performance board designed to multiply your wave count. Comfortable in waves from 2-6ft this is an all round shredder that will maximise your surf time.

i'8 x 19 7/8" x 2 1/4"	- 28.8ltr
3'10 x 20 1/8" x 2 3/8"	- 31.2ltr
3'0 x 20 3/8" x 2 1/2"	- 33.6ltr
3'2 x 20 5/8" x 2 5/8"	- 36.3ltr
3'4 x 20 7/8" x 2 3/4"	- 38.8ltr
3'8 x 20 3/4" x 2 11/16	- 39.6ltr
"0 x 21 1/4" x 2 13/16"	- 44.7ltr
"4 x 21 3/4 x 2 7/8"	- 49.4ltr





PG-R

The PG-R the most important board in your quiver. It's the board you'll surf 80% of the time in less than stellar waves a board that turns average into excellent.

5'8 x 20 5/8" x 2 3/8"	- 32.2ltr
5'10 x 21" x 21/2"	- 35.3ltr
6'0 x 21 1/2" x 2 5/8"	- 38.7ltr
6'2 x 22" x 2 3/4"	- 42.2ltr
6'4 x 22 1/2" x 2 7/8"	- 45.5ltr









SUMMER FISH

Our summer fish is short but wide with hidden volume; paddling is so easy it feels like you're cheating. But with a drawn in swallow tail that's lively and responsive.

Small waves, onshore days, first shortboard, step down for a longboard. No matter, this is the board that proves the old saying - there's no such thing as bad surf.

5'6 x 20 3/4" x 2 3/8" - 31ltr 5'8 x 21 1/4" x 2 1/2" - 34.4ltr 5'10 x 21 3/4" x 2 5/8" - 38ltr 6'0 x 22 1/4" x 2 3/4" - 41.7ltr 6'2 x 22 1/2" x 2 13/16" - 45ltr





FISH

In keeping with the original Fish design, this is by far the fastest board in the TEC line.

The wide template, low rocker, swallow tail and twin fins make this super fast and super fun.

5'6 x 19 3/4" x 2 5/16" - 29.4ltr - 31.5ltr 5'8 x 20" x 2 3/8" 5'10 x 20 1/4" x 2 7/16" - 33.8ltr 6'0 x 20 1/2" x 2 1/2" - 36.2ltr 6'2 x 20 7/8" x 2 5/8" - 39.9ltr 6'4 x 21 1/4" x 2 3/4" - 43.7ltr 6'6 x 21 3/4" x 3" - 48.7ltr 6'10 x 22 1/4" x 3 1/8" - 54.8ltr





BIGBOY 23

This is a wolf in sheep's clothing. For any big guy rippers out there, longboarders wanting a shorter board or intermediates, look no further.

6'6 x 21 3/4" x 2 3/4" - 43.5ltr 6'10 x 22 1/2" x 2 7/8" - 49.1ltr 7'2 x 22 3/4" x 3" - 53.7ltr 7'6 x 23" x 3" - 57.5ltr





BIGBOY FISH

The Bigboy Fish is designed to paddle fast, catch waves and accelerate quickly. The straighter rail and wide swallow tail naturally offers tons of drive and forward projection, to deliver fast down the line speed and powerful rail turns.

6'6 x 21 3/4" x 3" -49.1ltr 6'10 x 22 1/4" x 3 1/8" -54.8ltr 7'2 x 22 1/2" x 3 1/4" -60.3ltr 7'6 x 22 3/4" x 3 3/8" -66.3ltr



Top: @edouarddelpero TEC Chopper / Bottom: @remiarauzo TEC V+





CHOPPER

We've updated the Chopper with more forward volume for a more flowy style of surfing but with slightly more tail rocker for tighter turns and aggressive surfing. This is a very user friendly boardfor small wave days and pumping days as well.

6'10 x 20 3/4" x 2 5/8" - 42.6ltr 7'2 x 21 1/4" x 2 3/4" - 47.5ltr 7'6 x 21 3/4" x 2 7/8" - 52.5ltr



M2.0

M2.0

Performance minimal's are one of the most versatile boards you can own. Perfect for gliding small clean waves and with the paddle power for larger or junkier surf.

Our upgraded M2.0 maximises each of the features that make these boards so popular.

7'2 x 21 1/2" x 2 7/8" - 50.6ltr 7'6 x 22" x 2 15/16" - 55.2ltr 7'10 x 22 1/2" x 3" - 60ltr 8'2 x 22 3/4" x 3 1/16" - 64.8ltr





/+

The Volume Plus takes the trend for high volume wide boards into the midlength model, creating a board with the stability and paddle ability of a much longer board, but in a compact, easier to turn package.

7'0 x 21 1/2" x 2 7/8" - 49.5ltr 7'4 x 22" x 3" - 55.9ltr 7'8 x 22 1/2" x 3 3/16" - 63.9ltr 8'0 x 22 7/8" x 3 1/4" - 68ltr





24/7

The 24/7 is the go to, all round longboard design for every day of the week. It's is a board you can put in the van without checking the webcams; from kneehigh to overhead, for noseriding, cruising or turns, it works.

9'0 x 23" x 3 1/8" -73ltr





THE DON HP

Modern longboarding has a variety of skill and style that is hard to compare in any other sport. The Don HP model is a finer turned race car, but capable on the nose.

9'1 x 21 7/8" x 2 13/16" - 63ltr





THE DON and DON XL

The Don is a versatile design – stable on the nose, straight and fast through the middle and lively in the tail with the added advantage of the Torq TEC construction.

8'6 x 22 1/4" x 2 5/8" - 57.9 ltr 9'0 x 22 1/2" x 2 3/4" - 64.7ltr 9'6 x 22 3/4" x 2 7/8" - 71.5ltr

The Don XL is a beefed up version of the Don, higher volumed and nose oriented but still super responsive in the tail.

8'6 x 23 1/4" x 3 3/8" - 74.7ltr 9'0 x 23 1/2" x 3 1/2" - 81.8ltr 9'6 x 23 3/4" x 3 5/8" - 90.7ltr



THE DON NR

The Don Nose Rider is a mix of our all round performance Don model with a more traditional nose rider. This combination blends the best of a traditional noserider with the best of a modern longboard in lightweight, super strong epoxy construction.

- 77 ltr 9'1 x 23" x 3 1/8"






HORSESHOE

If you are looking for a classic noserider without the weight of a traditional board that noseride easily but still turn, then this is your ride.

9'0 x 22 7/8" x 3" - 71.4ltr 9'3 x 23" x 3 1/8" - 76.9ltr 9'6 x 23 1/4" x 3 1/4" - 83.9ltr









EDOUARD DELPERO PRO

This is the model Edouard won his 2019 Surf Relik World longboard title on.

Edouard and Alain worked on that shape to find the perfect balance of modern and classic surfing on a Longboard.

The aggressive outline and rocker will allow you to manœuvre the board at your highest potential while the lift will allow you to hold noserides in critical sections of the waves.

This model took Edouard on top of the 2019 Relik World Longboard Tour, 4 WSL European titles and at the first step of the WSL Cuervo surf Ranch Classic in 2021 with smooth progressive lines and critical noserides.

9'1x 22 1/4" x 2 3/4" - TBC





EDOUARD DELPERO CLASSIC

Alain Minvielle has extensive shaping experience in California and a fine appreciation for the flow and glide of the classic style. With Edouard's input they have created a Classic shape inspired by the classic 60's model of Longboarding (no edge) while adding some more modern bottom line to find the perfect cruiser with surprising manœuvrability.

The critical part of this design is in the rocker and volume distribution - the curve of the rocker will allow you to maintain noserides in the pocket while gliding in small conditions as much as in larger waves. Finally the unique distribution of volume through the board, from a thick nose to a thin tail, will allow you to cross step with grace and turn with ease.

9'2 x 23" x 3 1/8"


- TBC





TEC-HD The torq TEC-HD combines the performance shapes and materials of our TEC range with our revolutionary super high accuracy, low waste process from TET. The result is a board with the performance feel of TEC and the incredible value and durability of TET.

T E C - H D



6oz FIBERGLASS

EPS CORE

FUTURES FIN BOXES

6oz FIBERGLASS

6oz FIBERGLASS

PRINTED SHIELD SKIN





BIGBOY 23

This is a wolf in sheep's clothing. For any big guy rippers out there, longboarders wanting a shorter board or intermediates, look no further.

6'10 x 22 1/2" x 2 7/8" -49.1ltr 7'2 x 22 3/4" x 3" -53.7ltr



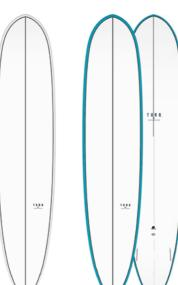
M2.0

M2.0

Performance minimal's are one of the most versatile boards you can own. Perfect for gliding small clean waves and with the paddle power for larger or junkier surf.

Our upgraded M2.0 maximises each of the features that make these boards so popular.

7'2 x 21 1/2" x 2 7/8" - 50.6ltr 7'6 x 22" x 2 15/16" - 55.2ltr 7'10 x 22 1/2" x 3" - 60ltr 8'2 x 22 3/4" x 3 1/16" - 64.8ltr





24/7


The 24/7 is the go to, all round longboard design for every day of the week. It's is a board you can put in the van without checking the surfcam; from kneehigh to overhead, for noseriding, cruising or turns, it works.

9'0 x 23" x 3 1/8" -7



@remiarauzo Speed Blur TEC-HD M2.0

20 @david_weasel TEC-HD BigBoy



DIMENSIONS: 7'0 x 21 1/2" x 2 3/4"

7'6 x 22" x 2 7/8"

8'0 x 22 1/4" x 3"

DIMENSIONS: 5'6 x 20 3/8" x 2 1/2" - 31.3ltr 5'10 x 20 7/8" x 2 5/8" - 35.7ltr 6'2 x 21 3/8" x 2 3/4" - 40.5ltr

6'6 x 21 7/8" x 2 7/8" - 47.6ltr







- 48.8ltr

- 56ltr

- 63ltr



PODMOD by CHANNEL ISLANDS

In 2000 the original Pod rapidly became a global favorite, allowing surfers to drop six inches off their shortboards and revolutionize punting.

The Pod Mod design is a heavily modified Pod, designed to be ridden even shorter and wider than the original, catering to the surfer that wants a little more volume forward to catch waves but doesn't want to sacrifice performance. The tail has been widened for small wave glide, and the original single to double concave has been replaced with a flat entry to concave vee for quick rail to rail transitions.

Experienced surfers ride this board 3"- 6" shorter than you are tall.

CHANCHO by CHANNEL ISLANDS

Whether new to surfing or just looking to enjoy a cruisy session, the all-new Chancho is a super user-friendly, stable board that catches waves with ease. The Chancho boasts generous volume for its mid length size, and features low nose rocker for early wave entry. Its subtle vee-bottom contours that run through the fins help it turn effortlessly.

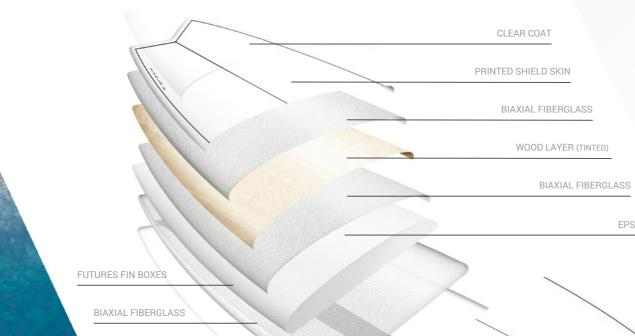
An offspring of the popular Water Hog model, the Chancho is available in X-Lite construction.

TET CS

The torq TET-CS, or Carbon Strip utilises the same advanced TET process with a performance oriented lay-up. The TET-CS Mod Fun features a UD Carbon Strip on the base and deck for strength but allows torsional flex.

These boards feel more lively than the standard TET; slightly lighter and more responsive, making them even more fun to surf, but just as strong as before.

For full details on the shape range, check the TET pages.



CARBON FIBER

PRINTED SHIELD SKIN



MODFISH

With a shape that's more today than yesterday, our modern "fish" design is built for speed. Excelling in chest to overhead high waves, it performs on those hollow, glassy days, yet enjoys mushy, sloppy and less than perfect conditions

5'11 x 20 3/8" x 2 1/2" - 33.2ltr 6'3 x 20 1/2" x 2 1/2" - 36ltr 6'6 x 21" x 2 5/8" - 39.6ltr 6'10 x 21 3/4" x 2 3/4" - 46ltr 7'2 x 22 1/2" x 3" - 52.7ltr



MODFUN

This crossover range caters to all levels of surfers in virtually every condition. From waist high mush to overhead and hollow. The versatility of the Mod Fun makes them an excellent choice if you need one board to handle all the conditions where you live and travel.


6'8 x 21" x 2 3/4" -41.8ltr 7'2 x 21 1/4" x 2 3/4" -47.2ltr 7'6 x 21 1/2" x 2 7/8" -52.4ltr





The Volume Plus takes the trend for high volume wide boards into the midlength model, creating a board with the stability and paddle ability of a much longer board, but in a compact, easier to turn package.

7'4 x 22" x 3" - 56ltr 7'8 x 22 1/2" x 3 3/16" - 64ltr 8'2 x 22 7/8" x 3 1/4" - 70.5ltr



LONGBOARD


8'0, 8'6, 9'0 – these are super versatile, user friendly longboards. With medium entry rocker and full outline you'll find a board that glides in the small stuff and can be ridden from on the nose.

The 9'1 and 9'6 are more traditional noseriders, focussed on stability and trim.

8'0 x 22" x 3" - 60ltr 8'6 x 22 1/2" x 3 1/8" - 67.2ltr 9'0 x 22 3/4" x 3 1/8" - 72ltr 9'1 x 23" x 3 1/8" - 77ltr 9'6 x 23 1/2" x 3 1/4" - 88ltr

26 @charlottevanberkum TET-CS ModFun

EPS CORE







With a shape that's more today than yesterday, our modern "fish" design is built for speed. Excelling in chest to overhead high waves, it performs on those hollow, glassy days, yet enjoys mushy, sloppy and less than perfect conditions too.

Comprised of a full nose and wide mid, with clean balanced curves that blend into a swallow tail. The bottom contours through single to double concave with a lightly flipped nose. Tune to your taste with Tri-Quad option.

5'11 x 20 3/8" x 2 1/2" - 33.2ltr 6'3 x 20 1/2" x 2 1/2" 6'6 x 21" x 2 5/8" 6'10 x 21 3/4" x 2 3/4" - 46ltr 7'2 x 22 1/2" x 3" - 52.7ltr

- 36ltr - 39.6ltr if you need one board to handle all the conditions where you live and travel.

> Featuring a medium full nose and shallow mid-entry there is enough volume for smaller days and weaker surf. As the surf jumps up, step back and the board transforms. You'll find a board that feels shorter than it's length, delivering predictable handling and performance. Tri-fin set-up.

This crossover range caters to all levels of surfers in virtually every condition. From waist high mush to overhead and hollow. The versatility of the Mod Fun makes them an excellent choice

6'8 x 21" x 2 3/4" - 41.8ltr 7'2 x 21 1/4" x 2 3/4" - 47.2ltr 7'6 x 21 1/2" x 2 7/8" - 52.4ltr

6 DESIGNS

PINLINE

PINLINE BLUE

PINLINE COLOR

SEAGREEN

CLASSIC 3

CLASSIC COLOR

TORQ

7 DESIGNS PINLINE PINLINE BLUE PINLINE COLOR SEAGREEN CLASSIC 3 CLASSIC COLOR WOOD

7'8 x 22 1/2" x 3 3/16"

8'2 x 22 7/8" x 3 1/4"

- 56ltr

- 64ltr

- 70.5ltr

7'4 x 22" x 3"

The Volume Plus takes the trend for high volume wide boards into the midlength model, creating a board with the stability and paddle ability of a much longer board, but in a compact, easier to turn package.

These boards suit all surfers of all abilities, whether looking for a first board or quiver builder for fun days. The high volume makes it super easy to catch waves while the rocker and bottom contours make this lively and agile underfoot with more performance than you would expect from a larger board. Great for beginners, great for bigger surfers wanting a shorter board.

Tri-fin set-up on all styles except the Wood design which is 2+1.

O N G B O A R D

8'0, 8'6, 9'0 - these are super versatile, user friendly longboards. With medium entry rocker and full outline you'll find a board that glides in the small stuff and can be ridden from on the nose. Progressive surfers will find a guick midsection, slightly pulled tail, with enough release to keep the board fast and loose. The 8'0 has a thruster set up for a more funboard feel, the 8'6 and 9'0 are 2+1 standard longboard set ups.

The 9'1 and 9'6 are more traditional noseriders, focussed on stability and trim. These are excellent for both developing and skilled longboarders aiming for traditional style surfing in smaller waves. Low rockered a wide nose, these are super stable with tons of glide. The 9'1 has a harder rail through the tail with a double concave vee for manoeuvrability. The 9'6 has softer rails and a rolled bottom for classic trim and hold.

8'0 x 22" x 3" 8'6 x 22 1/2" x 3 1/8" - 67.2ltr 9'0 x 22 3/4" x 3 1/8" - 72ltr

7 DESIGNS

PINLINE BLUE

PINLINE COLOR

SEAGREEN

CLASSIC 3

WOOD

CLASSIC COLOR

- 77ltr 9'1 x 23" x 3 1/8"

- 88ltr

9'6 x 23 1/2" x 3 1/4"

TORQ SURFBOARDS

PINLINE BLUE

PINLINE COLOUR

SEAGREEN

TORQ SURFBOARDS

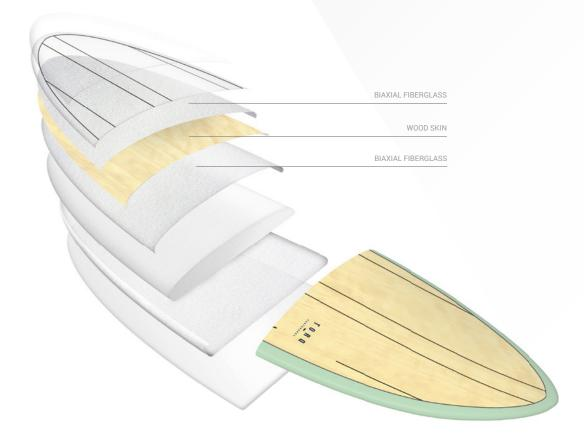
WOOD

LONGBOARD LONGBOARD

CLASSIC 3

CLASSIC COLOR

T E T W O O D



Torq TET WOOD takes our super low waste, high accuracy TET technology and adds another level of durability.

Our standard TET is recognised as one of the strongest, most low impact products on the market due to our combination of highly efficient, low waste process and very long product lifespan. With the addition of a wood layer, the deck strength is even better

32





EVA

MODFISH

5'11 x 20 3/4" x 2 3/4" - 37ltr 6'3 x 20 7/8" x 2 3/4" - 40ltr 6'6 x 21 3/8" x 2 7/8" - 44ltr 6'10 x 22" x 2 7/8" - 50ltr 7'2 x 22 3/4" x 3 1/4" - 56ltr

TORQ SURFBOARDS

MODFUN

6'8 x 21 3/8" x 3" - 46ltr 7'2 x 21 5/8" x 3" - 52ltr 7'6 x 21 7/8" x 3 1/8" - 58ltr

V +


LONGBOARD


8'0 x 22 3/8" x 3 1/4" - 66ltr 8'6 x 22 3/4" x 3 1/2" - 71ltr 9'0 x 23 1/8" x 3 1/2" - 79ltr 9'1 x 23 3/8" x 3 5/8" - 84ltr 9'6 x 23 7/8" x 3 5/8" - 95ltr


34 Left: @liam_riping SoftDeck ModFish

TORO SURFROARDS

TORQ SUR







N O T E S



